## KARNATAK UNIVERSITY DHARWAD Post Graduate Department of Commerce M.Com & PGDEF Entrance Test-2023 General Instructions to candidates

- 1. The test is scheduled on 13<sup>th</sup> October, 2023 from 12.30 pm to 1.45pm.
- 2. Students are advised to bring acknowledgement letter and Identity Proof(Voter ID, PAN Card, Aadhar Card, College Id Card etc)
- 3. Students are advised to identify their examination halls well-before the commencement of test.
- 4. The candidates should reach the examination hall half an hour before the test.
- 5. Candidates who have submitted application by post should collect acknowledgement letters on 13<sup>th</sup> October, 2023 before 9.30am to 11.30am in the department.
- 6. Only one copy of OMR sheet is supplied. Hence, candidates should avoid overwriting and use of whiteners.
- 7. Bubbles in OMR sheet be filled either with blue or black ball pen. Pencil marking is not permitted.
- 8. Use of simple calculator is permitted.
- 9. On conclusion, the OMR sheet be handed over to the room invigilator. QP booklet need not be returned.
- 10. Candidates yet to submit B. Com marks cards and other documents requested to submit copies in the Department soon after the test.
- 11. The First Round of Counselling datess are as follows:


| Date<br>(First Round) | Merit/Rank Nos. | Timing           | Venue       |
|-----------------------|-----------------|------------------|-------------|
| 02-11-2023            | 1 to 500        | 10               |             |
| 03-11-2023            | 501 to 1000     | 10.am<br>onwards | Senate Hall |
| 04-11-2023            | 1001 and above  | onwards          |             |

## **CET INSTRUCTIONS TO CANDIDATES**


- 01) Write Course name "M.COM" on the right hand top corner of OMR Sheet without fail.
- 02) Write examination Seat Number in the box titled "01 Register No." (but not in the box titled "02 Register No.") given below the item number 07.
- 03) Seat number consists of eight digits and these digits must be written in the respective boxes starting from left to right.


## For Example:

Boxes given in OMR Sheet



- ii) Examination Seat No.: 20230123
- iii) Boxes after filling in the respective boxes of seat number





04) Read carefully all the instructions given at the top of the OMR Sheet.